

# FF0B-245S FL00R B0X

The solid stainless steel surface lid is useful for installations where the flooring material is not required in a rebated cover. Two cord outlet ports fold into the box to allow cables to exit when in use.

### **STAINLESS STEEL SURFACE LID**

#### **SOLID LID**

#### **BEVELLED EDGE:**

Fits on top of flooring finish

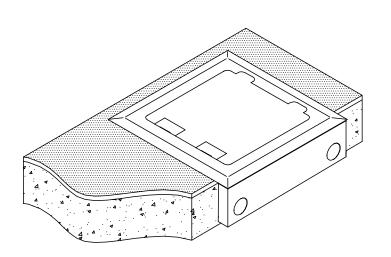


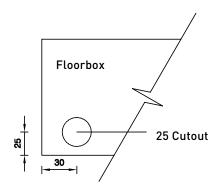


- **-LID SIZE:** 245 mm x 245 mm
- -BOX BODY SIZE: 228 mm x 230 mm x 110 mm
- -SUPPLIED WITH:
- 1 x 4-Gang Power Outlet
- 2 x Standard 2-Gang Plate Only



## FF0B-245S ASSEMBLY

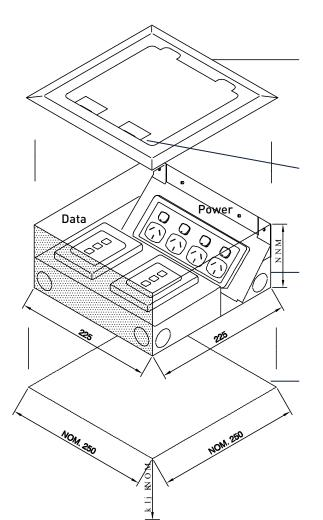




Typical Conduit Hole Location and Size

#### **FEATURES:**

Stainless Steel 5 mm Hinged Cover screw fix to steel box body.



2 x cable exit ports fold down when in use to allow cables to exit with the main cover closed.

Steel box body (228 x 230 x 110 mm deep) 8 No. 25 mm conduit knockouts (2 on each side). Box body can be cast directly into concrete or into a preformed recess (250 x 250 x130 mm deep).

Recess Size: Nom. 250 x 250 x 130 mm deep.