

FF0B-142 FL00R B0X

Compact and stylish solid brass look floorbox. Providing power to open plan areas. Two cord outlet ports fold into box to allow cables to exit when in use.

BRASS SURFACE LID

SOLID LID / SHALLOW BOX

BEVELLED EDGE:

Fits on top of flooring finish





-LID SIZE: 145 x 145 mm

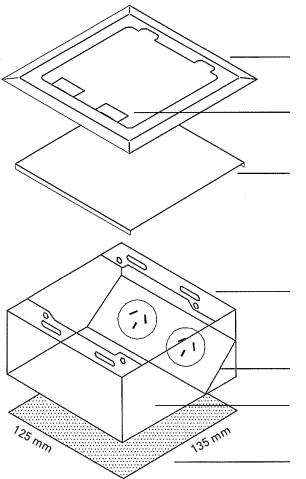
-BOX BODY SIZE: 125 x 135 x 65 mm

-SUPPLIED WITH:

2 x Single 10A Auto Switched Sockets



FF0B-142 ASSEMBLY



Hinged lid 145 mm x 145 mm, screw fixes to steel box body

 $2\ x$ Cord exit ports - fold down when in use to allow cords out with main lid closed

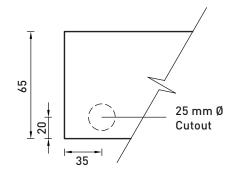
Temporary lid - secure to box body during concrete pour to prevent ingress of slurry

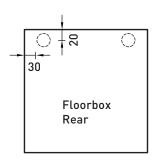
Outlet Bracket for 2 x Autoswitched Power Sockets

Steel Box Body 125 x 135 x 65 mm (nominal)

6 x 25 mm conduit knock-outs (2 on each side and 2 on the base)

Block-out in concrete slab 155 x 155 x 75 mm (nom) Cut-out in raised floor 128 x 138 mm (nom)





All dimensions quoted are nominal only. Drawings, images and text are for illustrative purposes only and product details and dimensions are subject to change without notice.

This product is not suitable for use in wet areas, and is intended for use with fixed wiring only.